# SOFT BX LVN



### SOFT BXL VW

LED Softlight 400W - CRI>95

White light, with Tunable Correlated Color Temperature from 2.800 to 6.600°K

### OVERVIEW

The SOFT LED 8XL VW 400W is the DE SISTI answer to the increasing demand of WIDE FIXTURES for SOFTLIGHTING.

It provides the ability to tune the Correlated Color Temperature from a minimum of 2.800°K to a maximum of 6.600°K with an enhanced CRI (Color Rendering Index) higher than 95 at any CCT within the range.

It provides a super even - soft beam projection and the following main features:

- a controlled Beam and SOFT White Source, ideal for multiple camera use in the studio, with more effective control of the beam projection and effective Honeycombs
- a beautiful EVEN DISTRIBUTION and a real quality projection with precise reference white.
- NO PIXEL EFFECT from the LED (which is a problem from many other Brand's LED PANELS in the market).
- Contained Size, reduced weight and exceptional efficiency for energy savings and lit Talent comfort.
- Choice of Manual or Pole operation, the full dimming is through DMX and the LEDs are supplied with DC throughout the 0 to 100% dimming range, for a full FLICKER FREE operation and super smooth cross fades.
- The unit is self contained and requires no other external power supplies or devices....both Mains and DMX connections are DAISY Chainable.

MODEL	DESCRIPTION
S8XLVW.MO	SoftLED 8XL VW- Tunable CCT, Manual Operated
S8XLVW.P0	SoftLED 8XL VW- Tunable CCT, Pole Operated



### **WHAT'S INSIDE**

### **FIXTURE HEAD**

POWERCON IN & OUT PANEL CONNECTORS. XLR 5 Pin DMX IN & OUT PANEL CONNECTORS. 400W LED engine with Variable Correlated Color Temperature (CCT) from 2.800°K till 6.600 °K

Built In Universal Power Supply 90-250V 50/60Hz DMX controlled.

#### YOKES

### **Manual Operated Versions**

Mod. S8XLMO.110.40 M.O. stirrup with 28,57 mm. spigot (B.S. 1-1/8"), with top end for "C" clamp

### **Pole Operated Versions**

Mod. S8XLMO.110.40 P.O. yoke with 28,57 mm. spigot (B.S. 1-1/8"), with top end for "C" clamp

#### **ACCESSORIES**

Mod. S8XLDIF Diffuser Panel for SOFT LED 8XL

#### CABLES

Mod. 5403.135 3 mt. (9.8 ft) detachable Blue POWERCON power cable with bare ends.

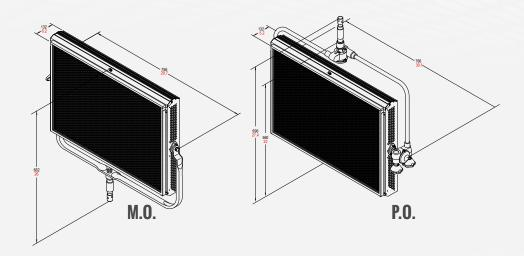
DMX cable is not included, to be ordered separately



### SOFT BXL VW

FEATUI	RES - PRELIMINARY INFO
Power to LED	400W - DC current to the LED - flicker free
Rated Voltage & PFC	90-250V 50-60Hz PFC 0,96
Power consumption	450W @ 230V   460W @120V
Power Connection	powerCON IN & OUT
DMX Data link USITT DMX512-A	5-pin XLR for DMX in & out. Use shielded data cables. Do not overload the daisy chain. Up to a maximum of 32 devices can be used on a single DMX chain.
DMX Channels	3: Dimmer/Light Intensity, CCT Control, Mode of CCT Control (steps or continous)
LED BOARDS Lifetime	50.000 hours with 70% Lumen Maintenance. The LED BOARDS are tested and certified up to LM80
ССТ	Tunable from 2.800°K to 6.600°K
CRI/TLCI	<b>T:</b> 96 / 96 <b>D:</b> 96 / 96
Protection Type	IP22
Max. Housing Surface Temperature	70° C
Weight of Fixture with yoke (integrated PSU)	<b>M.O.</b> 19,8 Kg (43.7 lb) <b>P.O.</b> 22,1 Kg (48.7 lb)

### **DIMENSION**



### **FEATURES**

Vari-White CCT technology with a range from 2.800°K to 6.600°K

Rugged and Lightweight Aluminium extrusion housing with Black Oxidation low glare finishing

High efficiency, silent passive heat management. Thermal stabilization of the LED operating temperature is managed by an internal thermal sensor and CPU, variable fan speed and heat sink to maintain the LEDs at optimal constant temperature.

DMX (or local) control of the Light intensity from 0 to 100% with smooth transition and theatrical quality dimming....flicker free at any dimming level.

100% flicker free system with universal Power Supply unit 90-250V to work in every condition and frame rate.

The accessories are secure regardless of the orientation of the fixture. Accessories have been designed for one hand installation.

Available with either positive lock manual yokes for comfort and ease of handling, or pole operated yokes which can be used via the lighting pole for Panning and Tilting the lights as well as manually, since the mechanical activators are equipped with clutches.

Honeycombs and intensifier accessories work perfectly to shape and control the beam spread.

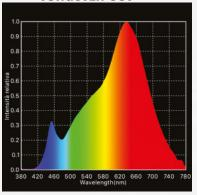
DMX daisy chaining and Power Pass Through features allow for quicker installations of the lighting system.

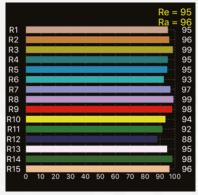


### SOFT BXL VW

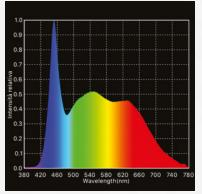
### **SPECTRUM**

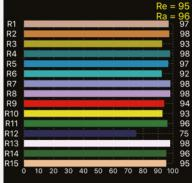
### **TUNGSTEN CCT**





### **DAYLIGHT CCT**





### **PHOTOMETRICS - PRELIMINARY INFO**

umination center values at the following distances		2 mt 6.6 ft	3 mt 9.8 ft	5 mt 16.4 ft
S8XL VW at 2.800°K w/o Front Accessories	17.370 cd	4.343 lux	1.930 lux	695 lux
Central Light intensity (Candle Power)		403 FC	179 FC	65 FC
S8XLVW at 2.800°K with Medium Black H.Comb	14.834 cd	3.708 lux	1.648 lux	593 lux
Central Light intensity (Candle Power)		345 FC	153 FC	55 FC
S8XL VW at 2.800°K with Narrow Black H.Comb	14.209 cd	3.552 lux	1.579 lux	568 lux
Central Light intensity (Candle Power)		330 FC	147 FC	53 FC

Vari-White at C.C.T. (Correlated Color Temperature) balar Illumination center values at the following distances	nced to 6.500°K	C - 400W (CRI>95 - TLCI 2 mt 6.6 ft	96) 3 mt 9.8 ft	5 mt 16.4 ft
S8XL VW at 6.500°K w/o Front Accessories Central Light intensity (Candle Power)	23.724 cd	5.931 lux 551 FC	2.636 lux 245 FC	949 lux 88 FC
S8XLVW at 6.500°K with Medium Black H.Comb Central Light intensity (Candle Power)	20.260 cd	5.065 lux 471 FC	2.251 lux 209 FC	810 lux 75 FC
S8XLVW at 6.500°K with Narrow Black H.Comb Central Light intensity (Candle Power)	19.406 cd	4.852 lux 451 FC	2.156 lux 200 FC	776 lux 72 FC

Light beam Width with Beam Angle	92°	4,14 mt	6,21 mt	10,36 mt
w/o accessories		13.6 ft	20.4 ft	34.0 ft
Light beam Height with Beam Angle	60°	2,31 mt	3,46 mt	5,77 mt
w/o accessories		7.6 ft	11.4 ft	18.9 ft
Light beam Width with Beam Angle	60°	2,31 mt	3,46 mt	5,77 mt
with Medium Black H.Comb		7.6 ft	11.4 ft	18.9 ft
Light beam Height with Beam Angle	50°	1,87 mt	2,80 mt	4,66 mt
with Medium Black H.Comb		6.1 ft	9.2 ft	15.3 ft
Light beam Width with Beam Angle	35°	1,26 mt	1,89 mt	3,15 mt
with Narrow Black H.Comb		4.1 ft	6.2 ft	10.3 ft
Light beam Height with Beam Angle	30°	1.07 mt	1.61 mt	2.68 mt



## SOFT BXL VVV

### **OPTIONALS & ACCESSORIES**

S8XLVW.XO.DIN	adder code to order DIN Spigot
S8XL-HCN	BLACK Honeycomb for SOFT LED 8XL fixtures, 1/4" black honeycomb, NARROW.
S8XL-HCM	BLACK Honeycomb for SOFT LED 8XL units, 1/2" black honeycomb, MEDIUM.
S8XL-IN	Intensifier for SOFT LED 8XL fixtures
S8XL-CF	Color Frame for SOFT LED 8XL fixtures
S8XL-CYC	Cyclorama HOOD for asymmetrical emission of SOFT LED 8XL fixtures to illuminate backgrounds & cycs.
S8XLM0.110.40	Manual Operated Stirrup with B.S. spigot for SOFT LED 8XL fixtures
S8XLM0.220.40	Manual Operated stirrup (w/o spigot) for SOFT LED 8XL fixtures
S8XLP0.110.40	Pole Operated Stirrup with B.S. spigot for SOFT LED 8XL fixtures
S8XLP0.300.40	Pole Operated Stirrup with DIN spigot for SOFT LED 8XL fixtures

